

Is the investment boom in Central and Eastern Europe sustainable?

ICEG-EC Conference

Brussels – 14 May 2008

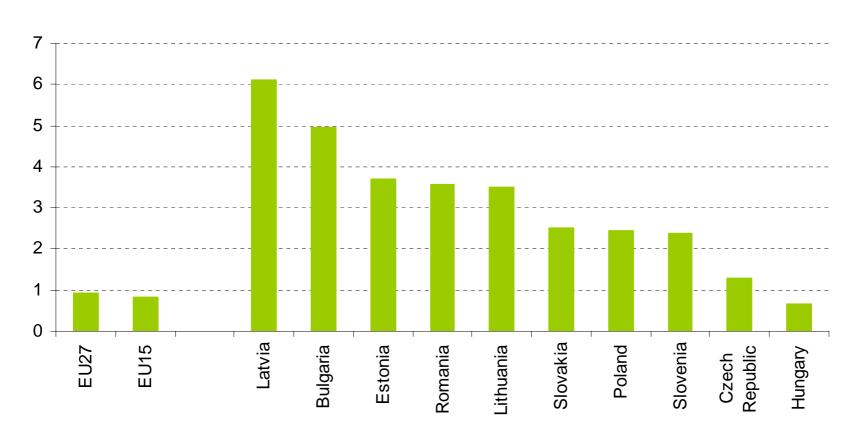
Marc Stocker – Economics Director

Economics Department 14 May 2008

Capital deepening: a key driver of growth in Central and Eastern Europe (CEE)...



Contribution of fixed capital investment to annual GDP growth (average 2004-2007, %)

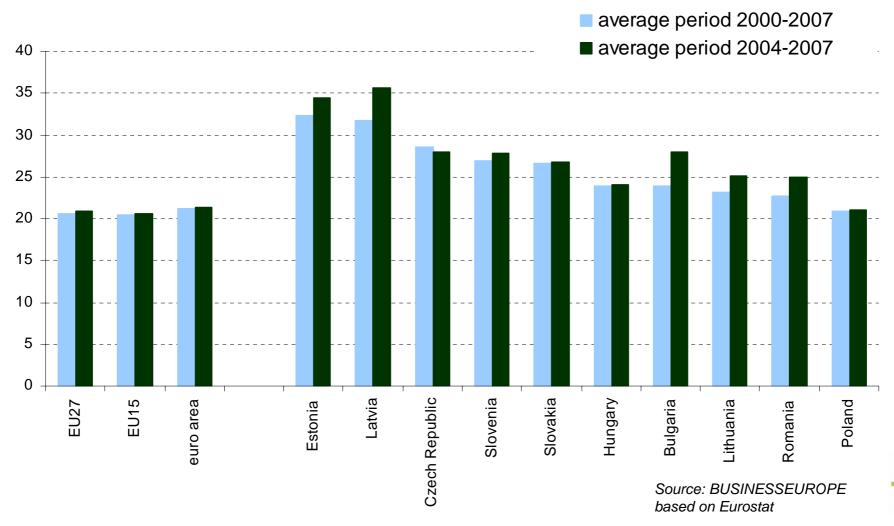


Source: BUSINESSEUROPE based on Eurostat

Investment rates are higher and increasing faster than in the rest of the EU...



Share of fixed capital investment in GDP (%)



EU Structural Funds will have a significant effect in the years ahead...



EU Cohesion Policy-related expenditures in percent of GDP 2007-13 programming period

	Average 2007-13	
Bulgaria	2,4	
Czech Rep	2,4	
Estonia	2,3	
Latvia	2,3	
Lithuania	2,5	
Hungary	2,9	
Poland	2,4	
Romania	1,7	
Slovakia	2,4	
EU 9	2,4	

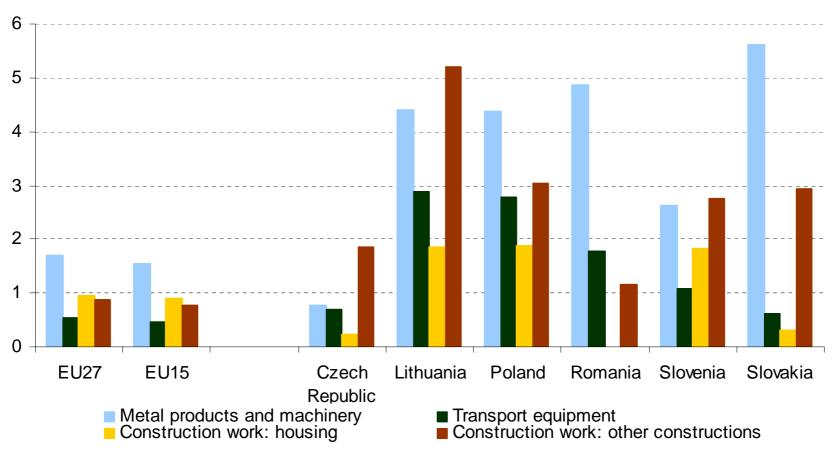
Source: ECB



A marked contribution of machinery and construction investment...



Contribution to fixed capital formation (average 2004-2007, %)

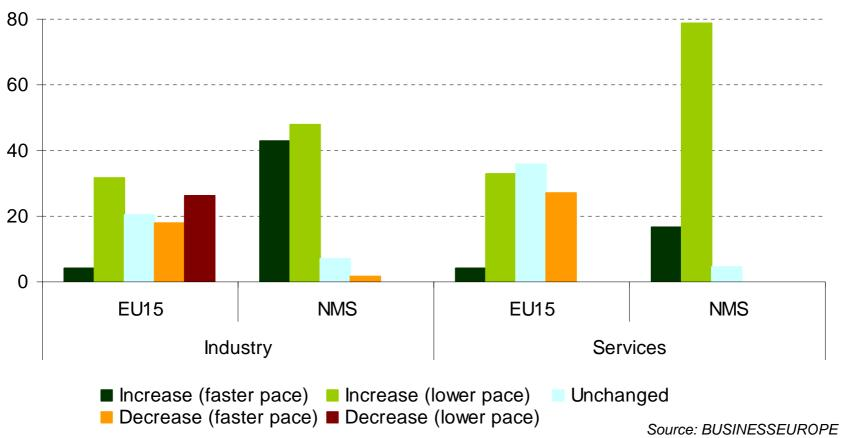


Source: BUSINESSEUROPE based on Eurostat

Investment trends continue to be positive in the short-term...



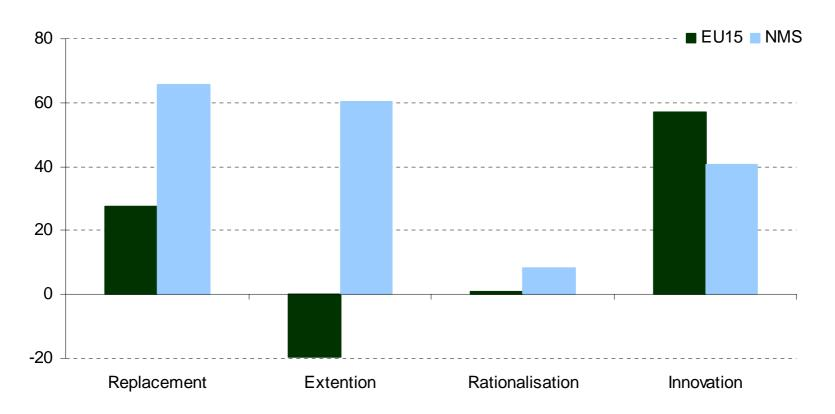
Investment intentions over next 6 months (% of weighted replies)



Extension and replacement of production capacity expected to continue...



Driving forces behind investment spending over next 6 months (balance of weighted replies, %)

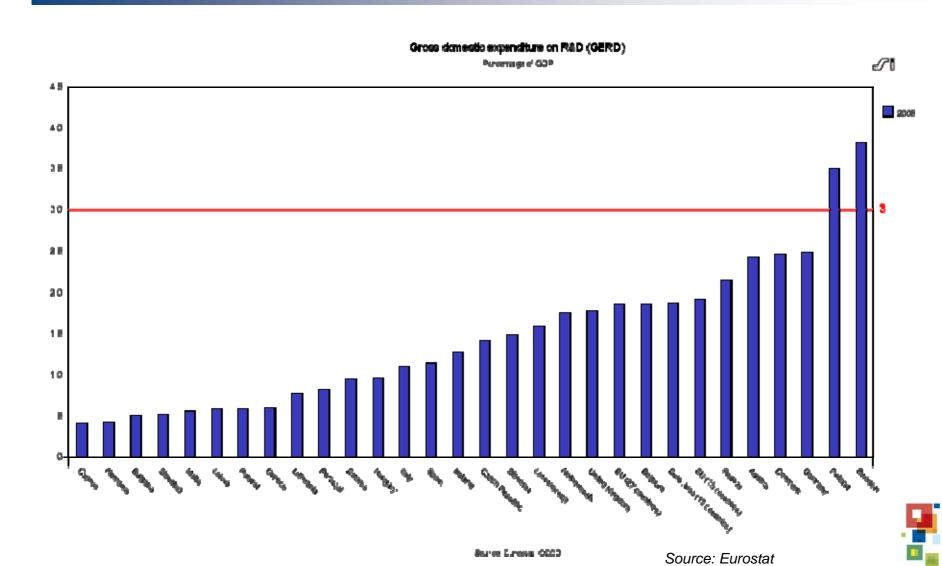


Source: BUSINESSEUROPE Economic Outlook (Spring 2008)



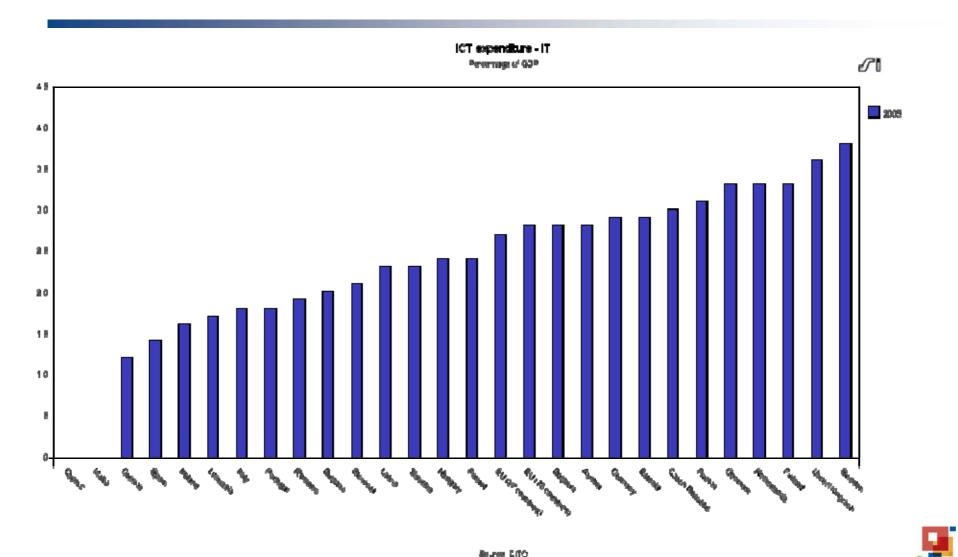
R&D spending is low compared to EU15...





But ICT investment is closer to EU averages ...





Source: Eurostat





	2007	2008	2009
Bulgaria	6.5	6.5	6.0
Czech Republic	6.6	5.9	5.5
Estonia	7.1	4.2	5.0
Hungary	1.4	2.6	4.0
Latvia	10.2	6.0	6.5
Lithuania	8.0	6.5	6.0
Poland	6.5	5.3	5.6
Romania	6.0	5.4	4.7
Slovak Republic	10.4	6.6	5.6
Slovenia	5.9	4.5	4.2
EU27	2.9	2.0	2.1
Euro area	2.6	1.7	1.8
G7	2.2	0.9	0.9
USA	2.2	0.5	0.6
Japan	2.1	1.4	1.5
BRIC	9.6	8.0	8.0
Emerging economies	7.9	6.7	6.6
World	4.9	3.7	3.8

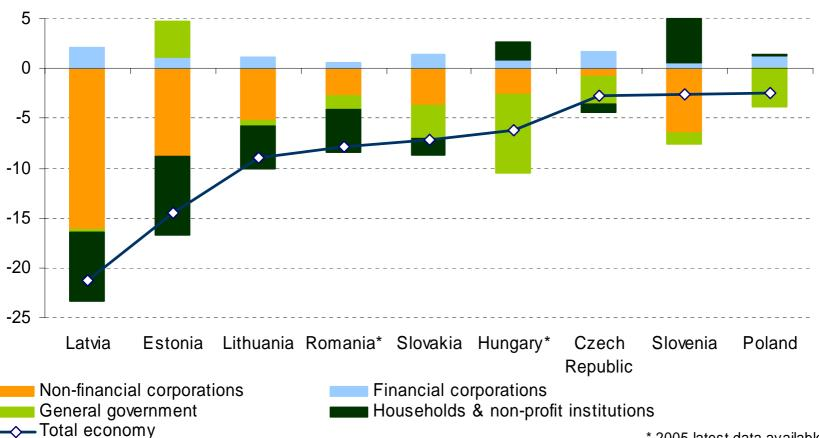
Source: BUSINESSEUROPE Economic Outlook (Spring 2008), IMF
World Economic Outlook (Spring 2008)

14 May 2008

But current account imbalances raise questions of sustainability...



Net borrowing and net lending (2006, % of GDP)



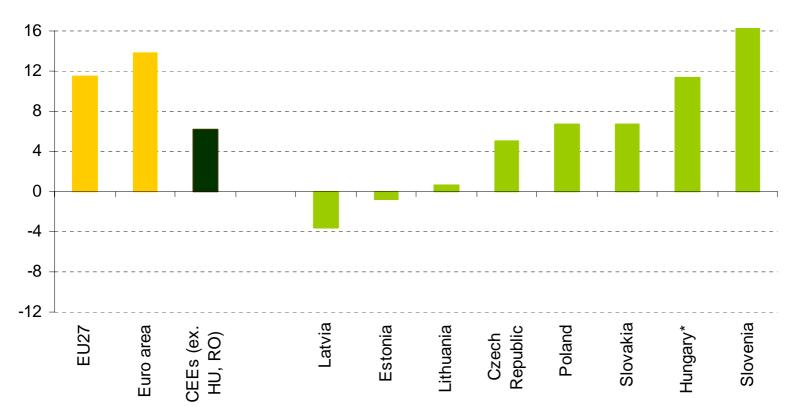
* 2005 latest data available

Source: BUSINESSEUROPE based on Eurostat

Baltic states: over-investment and a lack of savings creates a dangerous combination...



Household savings rate (2006, % of disposable income)



^{* 2005} latest data available

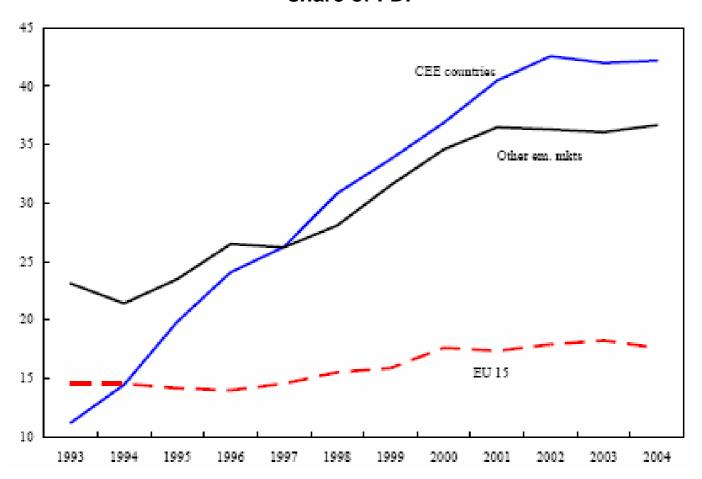
Source: BUSINESSEUROPE based on Eurostat



CEE investment boom has relied on on massive FDI inflows...



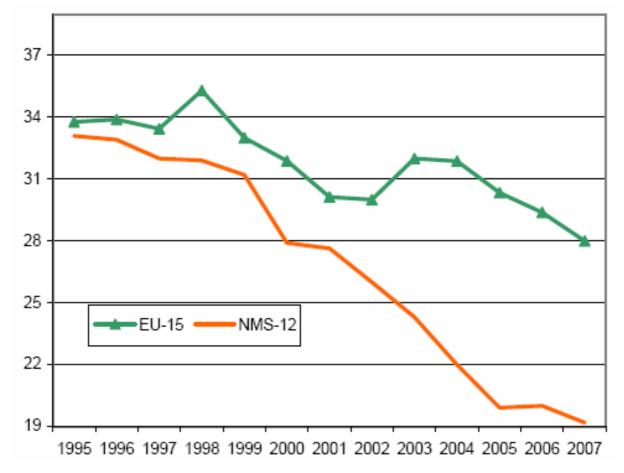
Composition of external liabilities: share of FDI



Fundamentals remain supportive for FDI inflows, tax competition being a relatively minor factor...



Average statutory tax rates on corporate income



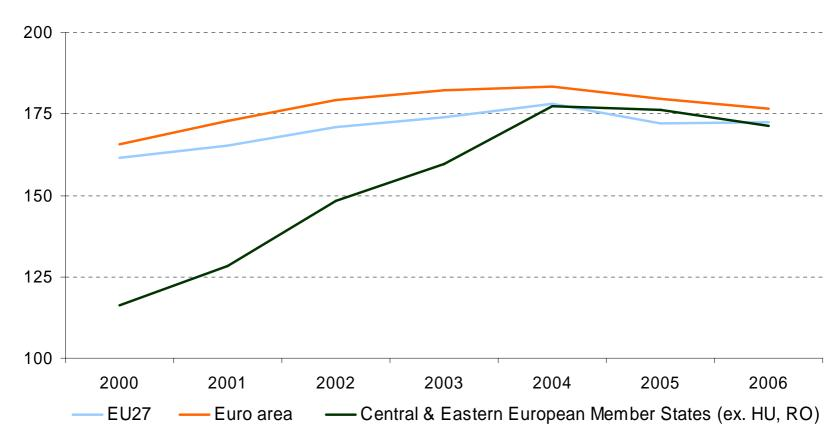


Source: Jakubiak & Markiewicz (2007)

But return on capital is levelling off after fast growth in the pre-accession period...



Gross operating surplus as share of gross fixed capital formation (non-financial cooperations, %)



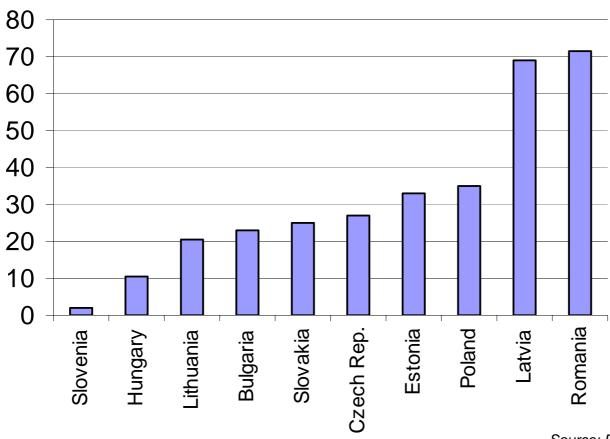
15

Source: BUSINESSEUROPE based on Eurostat

And wage pressures are denting external competitiveness...



Unit labour costs evolution compared with 35 trading partners Percentage change from 2004 to 2008



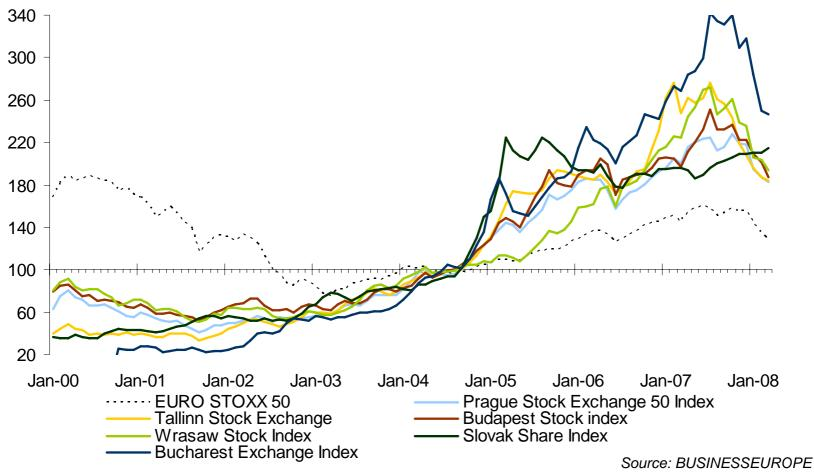
Source: BUSINESSEUROPE based on AMECO



CEE countries are showing resilience to financial market turmoil, but are not immune...



Evolution of national stock markets (index, 2004 = 100)

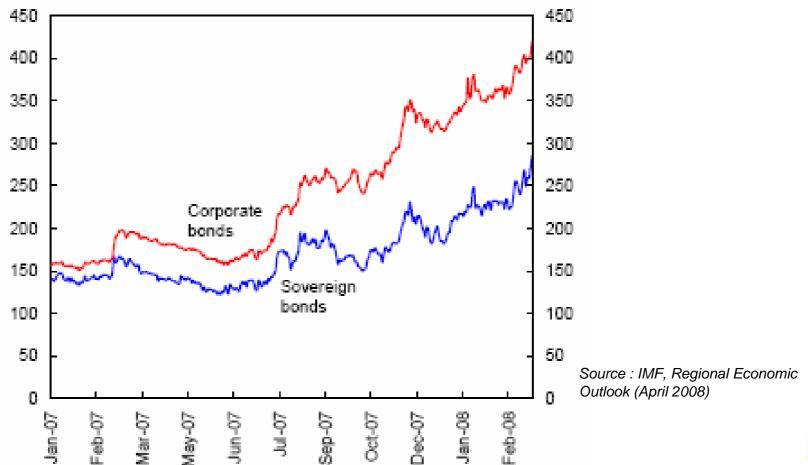


based on Eurostat

Risk reappraisal will affect access to financing, both domestically and internationally...



Emerging Europe: Sovereign and Corporate Bond Spreads



Commission and BUSINESSEUROPE agree that reform progress is too slow...



Comparison of reform progress assessments

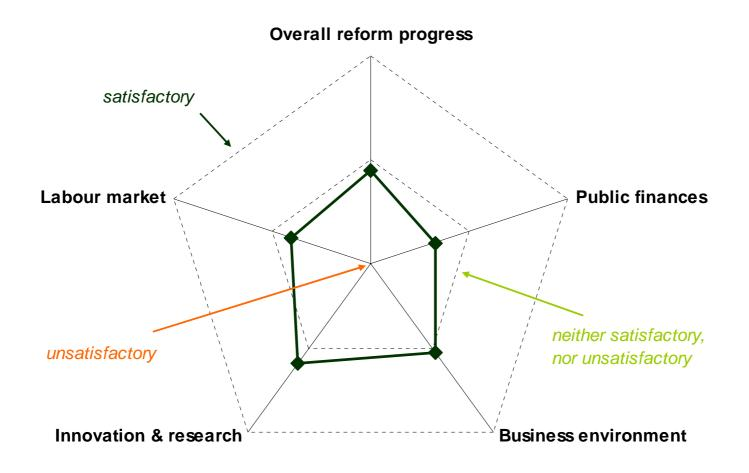
very good		Estonia	Sweden Luxembourg Denmark Finland	Ireland
S good	Italy	Spain Lithuania Germany	Slovenia Portugal Belgium	Malta Cyprus
significant			Austria United Kingdom	Netherlands
significant significant steady steady			Greece France	
some		Slovakia Czech Republic	Latvia	
limited		Poland	Hungary	
	← unsatisfactory			satisfactory

Source: BUSINESSEUROPE Reform Barometer (Spring 2008 Update) and Commission



Labour market and public finance reforms are a particular source of concern...





Source: BUSINESSEUROPE Reform Barometer (Autumn 2007)





Conclusions

- Good economic prospects but equally large challenges
- Growth bottlenecks, financial market turmoil and FDI slowdown call to speed up domestic reforms
- Policy priorities have been well identified in the context of the Lisbon Strategy
- Governments must step up implementation or risk hampering convergence

