



Contact the expert: (email)

Overall progress towards sustainable public finances in Malta



Assessment of progress in specific policy areas:

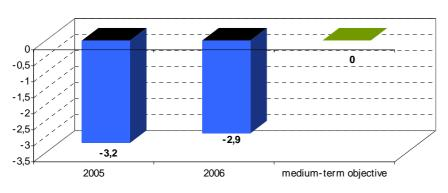
Q 1: Progress towards the medium-term objective



Q 2: Progress in reforms of **social security systems** in view of the projected costs of an ageing population

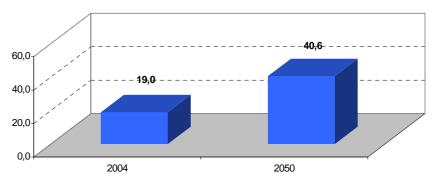


Public Balance in % of GDP: Malta



Source: European Commission

Share of people older than 65 in % of working age people: Malta



Source: European Commission





Contact the expert: (email)

Overall progress in reforms to create a more **competitive business environment** in **Malta**



Assessment of progress in specific policy areas:

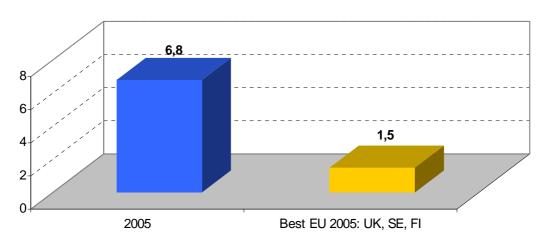
Q 1: Progress in reforms to improve **business regulations**



Q 2: Progress in reforms to create a supportive environment for SMEs:



Administrative burden in % of GDP: Malta



Source: European Commission

Last updated: 27/02/2007





Contact the expert: (email)

Overall progress in reforms to improve the efficiency of **research and innovation policy** in **Malta**



Assessment of progress in specific policy areas:

Q 1: Progress in reforms to improve the research environment

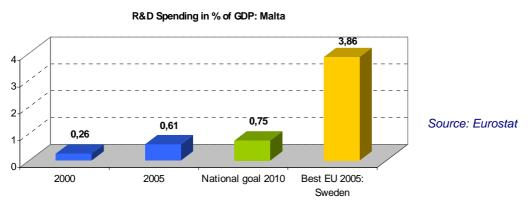


Q 2: Progress in reforms to facilitate and spread the **effective use of ICT**

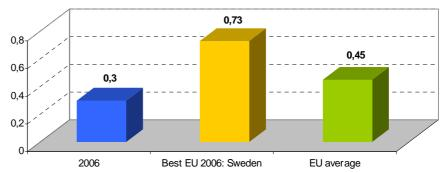


Q 3: Progress in reforms to improve conditions for innovation





EU Innovation Scoreboard¹: Malta



Source: European Commission

The EU Innovation Scoreboard aggregates
a number of specific indicators measuring
the innovation performance into a value
between 0 (lowest) and 1 (highest)





Contact the expert: (email)

Overall progress in reforms to transpose and enforce internal market legislation in Malta

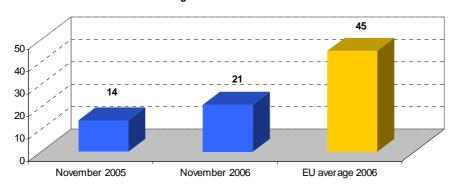


Assessment of progress in specific policy areas:

Q 1: Progress in implementing the internal market for energy

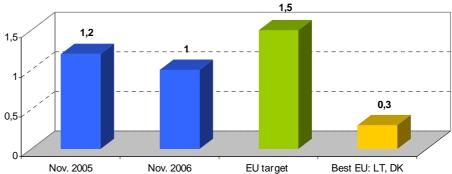


Infringement Procedures: Malta



Source: European Commission

Internal Market Directives not yet transposed in % of all Directives: Malta



Source: European Commission





Contact the expert: (email)

Overall progress in reforms to improve the **functioning of the labour market** in **Malta**



Assessment of progress in specific policy areas:

Q 2: Progress in reforms to improve work incentives



Q 3: Progress in reforms to improve labour regulation flexibility



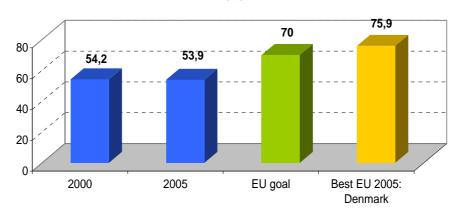
Q 4: Progress in reforms to improve active labour market policies



Q 5: Progress in reforms to ensure employment-friendly labour cost and wage developments



Employment Rate in % of Working Age Population: Malta



Source: Eurostat

Last updated: 27/02/2007



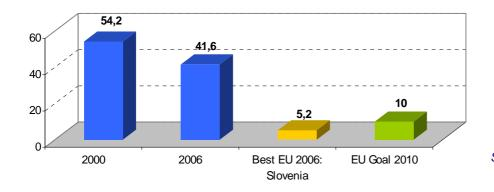


Contact the expert: (email)

Overall progress in reforms to adapt education and training systems to new labour market requirements in Malta

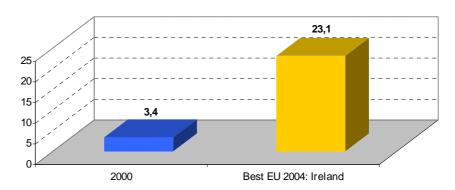


Early School Leavers in % of 18-24 years old with at most lower secondary education: Malta



Source: Eurostat

Science & Technology Graduates per 1000 population aged 20-29 years: Malta



Source: Eurostat